Macquarie Securities Australia Conference





Greg Jason, Chief Financial Officer

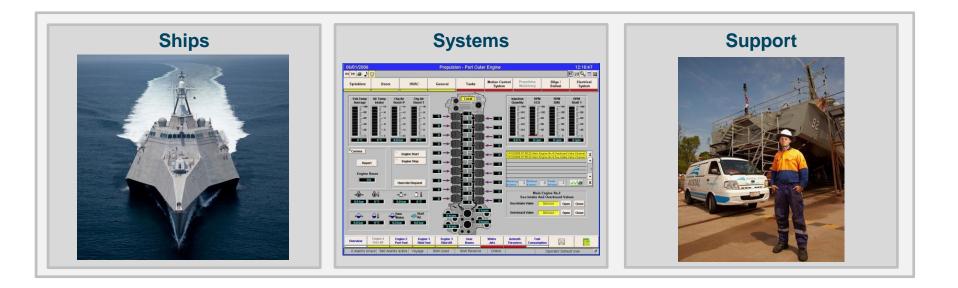
7 May 2015

Austal overview



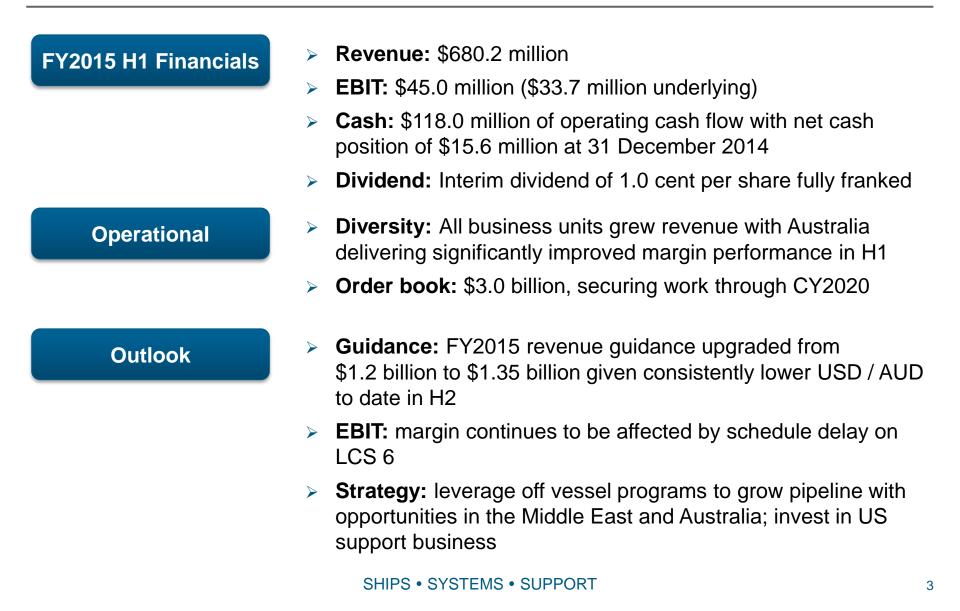
Founded in 1988 and listed on the Australian Stock Exchange in 1998, Austal is a leading defence prime contractor, specializing in the design, construction and maintenance of high performance vessels for defence and commercial purposes.

- > Austal has a global footprint with strategically located shipyards and service facilities
- > Austal comprises three product platforms: Ships Systems Support



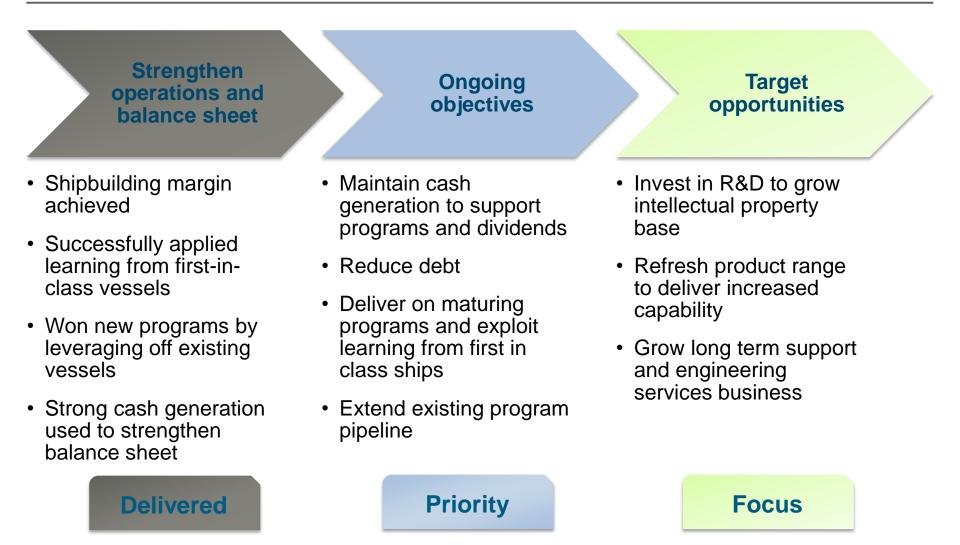
Highlights





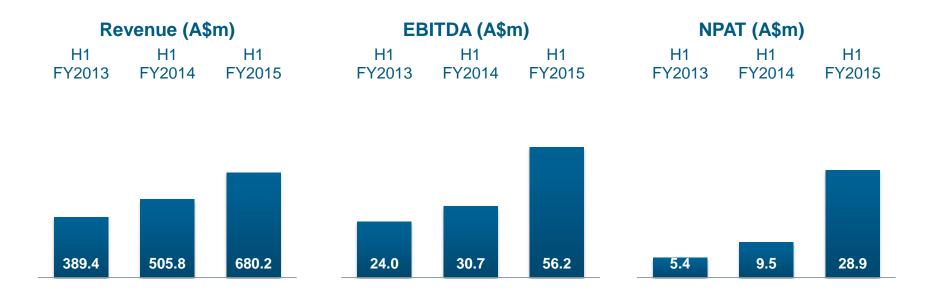
Objectives for sustained growth





Revenue and earnings growth





- Upgraded revenue guidance from \$1.2 billion to \$1.35 billion
- FY2015 H1 earnings included non-cash foreign exchange in relation to revaluation of intercompany loans

Financials





Earnings summary



Income statement	FY2015 H1 (A\$m)	FY2014 H1 (A\$m)	FY2013 H1 (A\$m))
Revenue	680.2	505.8	389.4	
EBITDA	56.2	30.7	24.0	
- Underlying	44.9	37.7	28.4	
EBIT	45.0	18.7	12.6	
- Underlying	33.7	25.7	17.0	
NPAT	28.9	9.5	5.4	
- Underlying	21.0	14.4	8.5	

- Record revenue grew 34% over Prior Corresponding Period (PCP) driven by increased production throughput and favourable foreign exchange translation of USA and Philippines results
- Underlying EBITDA was \$44.9 million after excluding non cash foreign exchange gains from revaluation of intercompany loans
- EBIT margin increased from 3.7% PCP to 6.6%
- 57% reduction in net interest expense as balance sheet strengthened by debt reduction

Foreign exchange considerations



Hedging policy		 Austal hedges 100% of committed foreign currency exposures including cost inputs and contracted receipts Volatility in exchange rates has no impact on contracted projects
Competitiveness	A	 Appreciation of the USD increases competitiveness Reduces the cost of foreign inputs in the USA for future contracts Reduces price of Australian exports
Profit translation		 Appreciation of the USD increases profit translation to AUD FY2015 H1 effective translation rate was 0.8725 due to time phasing of earnings
Inter-company loans		 USD 64.4 million of USD inter-company loans to USA FY2015 H1 non cash mark to market EBIT benefit of \$11.3 million

Considering conversion of inter-company debt to equity SHIPS • SYSTEMS • SUPPORT

Cash and debt



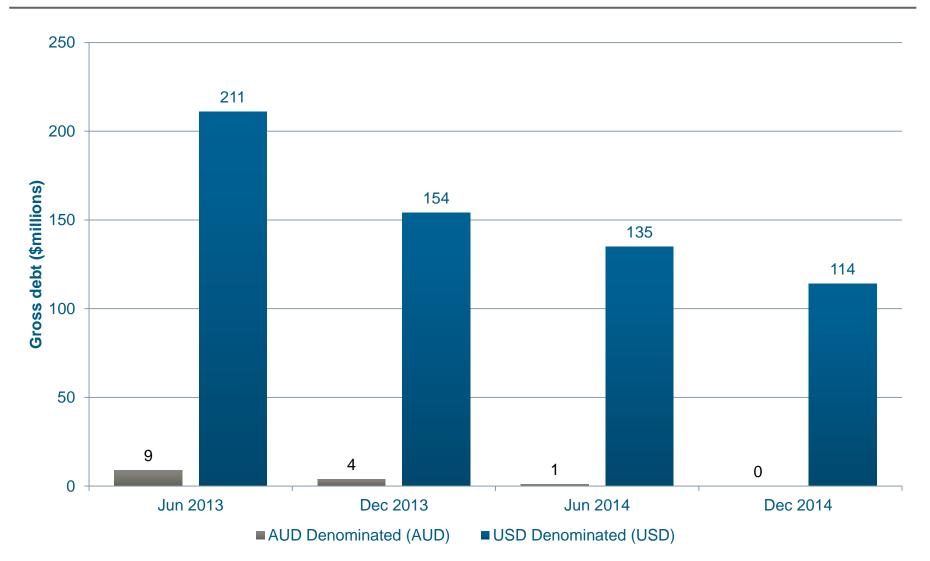
Cash flow	FY2015 H1 (A\$m)	FY2014 H1 (A\$m)	FY2013 H1 (A\$m)
Operating	118.0	43.6	(20.9)
Investing	(3.6)	(2.0)	(6.6)
Financing	(38.4)	(34.2)	86.5
Net increase	76.0	7.4	59.0

Cash / (debt)	Dec	June	Dec
	2014	2014	2013
Net cash / (debt)	15.6	(68.6)	(100.3)

- Operating cash flow was 170% higher than the PCP
- Finalisation of the sale of Hull 270 contributed
 \$54.1 million to operating cash flow
- Significant repayment of debt
- \$84.2 million improvement in net debt / cash to close the period in a net cash position
- Austal does not expect to consistently maintain a net cash position due to timing differences between progress payment profiles on vessel contracts and cash costs of construction

Discipline in long-term debt reduction





SHIPS • SYSTEMS • SUPPORT

Segment breakdown (FY2015 H1)



	(\$m)	Ships	Systems	Support	Other ¹	Total
USA	Revenue	400.8	80.4	17.2	-	498.4
05A	EBIT	31.4	1.2	(1.6)	(3.6)	27.4
	EBIT Margin%	7.8	1.5	(9.7)	-	5.5
	Revenue	87.8	-	22.2	-	110.0
Australia	EBIT	11.8	-	2.9	(0.2)	14.5
	EBIT Margin%	13.4	-	13.1	-	13.2
Dhilippingg	Revenue	14.9	-	5.4	-	20.3
Philippines	EBIT	1.6	-	0.3	-	1.9
	EBIT Margin%	10.5	-	6.0	-	9.3

- > Ships: Margins within or exceeding target range with very strong performance in Australia
- > **Systems:** USA sub-contracts most system integration activity at low margin
- > **Support:** Australia margin normalised. USA impacted by write-down of obsolete parts

¹ unallocated overhead targeting growth

Operations update





SHIPS • SYSTEMS • SUPPORT

Progress across the business



 Cape Nelson (CCPB 3) delivered to the Australian Customs and Border Protection Service USNS Fall River (JHSV 4) delivered to US Navy 	 USS <i>Montgomery</i> (LCS 8) christener Cape <i>Nelson</i> (CC 3) officially named 	d (JHSV 5) c PB • Launch of	<i>nton</i> christened Cape	 Interim divider paid Dividend reinvestment introduced USNS <i>Trentor</i> (JHSV 5) com acceptance tr 	• plan n pleted	Cape <i>Leveque</i> (CCPB 6) delivered to the Australian Customs and Border Protection Service
September	November	Janua	ary	March		Мау
\sim			7			
	2014			2015		
1]	仓		仓		Û
Octo	ber	December	Feb	oruary	Α	pril
 US Navy extends charter of Austal High Speed Vessel, Westpac Express Awarded 2 LCS service contracts valued at ~ US\$15 m 		el laid on USNS Inswick (JHSV 6) ivery of Cape rell (CCPB 4) arded LCS atract for class vices support	 USS Ga Giffords Launche 	s (LCS 10)	 LCS 22 & 24 funded and option for LCS 26 USNS <i>Trenton</i> (JHSV 5) delivered Awarded LCS PDSA support contract valued at ~ US\$11m 	

Order book



- Order book of \$3.0 billion as at 30 April 2015 secures revenue through CY2020, including:
 - 10 Littoral Combat Ships for US Navy
 10 funded and an option for an additional ship in CY2016
 - 10 Joint High Speed Vessels for US Navy Fully funded, with 5 delivered out of 10, in discussions for JHSV 11
 - 8 Cape Class Patrol Boats for Australian Customs and Border Protection Fully funded, with 6 delivered (out of 8 vessel contract), plus through-life support
 - 2 High Speed Support Vessels for Royal Navy of Oman
 Fully funded, construction commenced this year
 - Commercial vessels

2 high speed catamaran ferries



contractor, worth US\$3.5 billion – all 10 fully funded, and an option for an

Transition to prime contractor

additional ship in CY2016

 LCS 6 undergoing sea trials – delivery expected in July

10 ship contract awarded as prime

- Schedule pressure on LCS 6 has caused margin impact, with some flow on to LCS 8
- Program maturing
- LCS program expected to be 52 ships
 - Later ships will be "upgunned" as future frigate
 - Dual source acquisition strategy likely to continue

US Navy – Littoral Combat Ship



US Navy – Joint High Speed Vessel

- 10 ship award to Austal valued at US\$1.6 billion (fully funded)
- Program progressing well matured into a phase of efficient production and predictable delivery
 - JHSV 1 5 delivered
 - JHSV 6 8 under construction
- Performance is generating interest in the US (strong potential for program expansion), while variants are gaining traction in the Middle East
- Potential for JHSV 11 to be awarded in CY2015





Austal strongly positioned in US





Australia – Cape Class Patrol Boats



- \$330 million contract for the design, construction and through-life support of 8 Cape Class Patrol Boats for the Australian Customs and Border Protection Service
- Program has matured significantly, with efficient productions driving margin growth
 - Delivered CCPB 1 6
 - Remaining vessels all under construction
 - Exploring potential for program extension
- Opportunities exist for new contracts at home and abroad



Australia – High Speed Support Vessels



- US\$124.9 million contract for the design, construction and integrated logistics support of two 72 metre High Speed Support Vessels for the Royal Navy of Oman
- Construction has commenced at Henderson shipyard
 - Completion of keel laying for both vessels in December 2014
 - Final vessel to be delivered in late CY2016
- Deployed with a similar mission to the JHSV program
- Strategy demonstrated of leveraging Austal's intellectual property and technology to new defence markets





Philippines



- \$30 million contract from the Abu Dhabi National Oil Company to design and construct two 45 metre high speed catamaran ferries
- Completed contract for customisation of Hull 270 worth ~\$6 million
- > 21 metre windfarm vessel delivered to Turbine Transfers in October 2014
- Small components supply to Australian operations
- New contract required in near term to ensure follow on work





SHIPS • SYSTEMS • SUPPORT

Systems and Support

- Austal has established a global footprint, strategic partnerships and the IP to provide through life support for defence vessels
- Australian support business delivering consistent performance
- US support business growing but ongoing investment needed
 - Finalising work share agreement with GD - BIW under LCS Planning Yard contract already awarded
 - 3 additional LCS service contracts awarded in FY2015
 - LCS sustainment execution contract awarded to GD – NASSCO





Outlook





Strategy



United States

- Leverage off learning from first in class vessels
- Augment contracts with service and support work
- Extend pipeline beyond existing contract awards

Australia

- Maturing of Cape Class Patrol Boat program
- Target construction and support opportunities in defence vessels for export markets
- Develop home market strategy towards future Navy programs

Philippines

- Build commercial shipbuilding capability to position Austal for market opportunities
- Establish design capability
- Explore further integration of supply chain with other divisions, including providing small components

Operational improvements, diversity of vessel programs, and longevity of contracts providing strong cash generation and increasing return on capital

Pipeline for vessel programs



Pursuing opportunities to grow order book and secure additional long-term revenue

Target markets

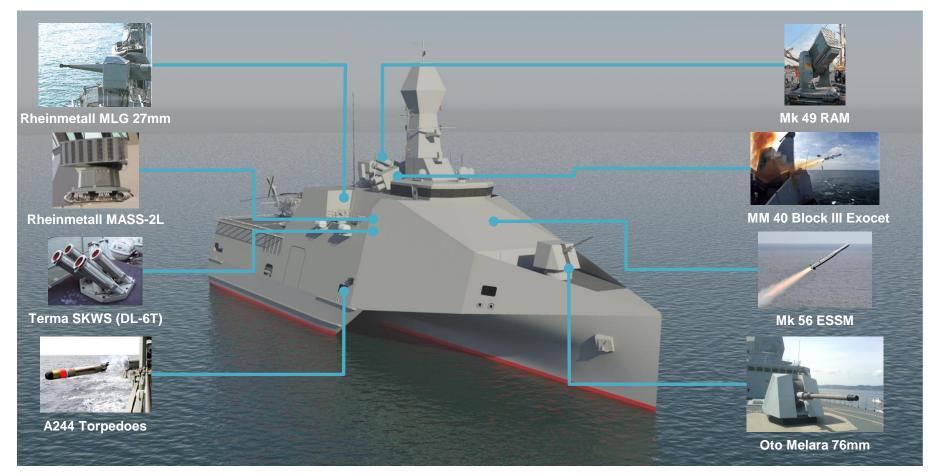
- US: potential to extend existing LCS and JHSV programs
- Australia: replacement of Navy vessels including patrol boats and future frigates
- Middle East: opportunity for frigates, support vessels and patrol boats
- Europe and Asia Pacific: commercial vessels and work boats

Vessels

- Future frigate evolved from modified Littoral Combat Ship
- Patrol boats developed from experience with Bay, Armidale and Cape class vessels
- High speed support vessels developed from Westpac Express and JHSV
- Commercial vessels: potential new market for LNG-powered ferries

Multi-mission combatant vessel





Austal's design of a smaller frigate-size multi-mission combatant that has significant capability and lethality

SHIPS • SYSTEMS • SUPPORT

Cape-variant patrol boat for Australian Navy





SHIPS • SYSTEMS • SUPPORT

Outlook



72015 Revenue guidance graded from \$1.2 billion to \$1.35 billion given consistently lower USD / AUD in H2	Net debt projected to increase at year end due to higher translation of USD gross debt and consumption of cash from progress payments in advance		Diversity and long-term nature of vessel programs provides visibility on earnings and strong cash outlook	
LCS 6 progressing to delivery in July, US shipbuilding margin impacted by delay with some flow-on to LCS 8	Prudent cash management to ensure appropriate capital structure supported by refinancing in CY2015		Investing in marketing and R&D of new defence products to support identified opportunities and grow US support business	

Disclaimer



Greg Jason, Chief Financial Officer Telephone: +61 8 9410 1111

For further information visit www.austal.com

Disclaimer

This presentation and any oral presentation accompanying it has been prepared by Austal Limited ("Austal"). It should not be considered as an offer or invitation to subscribe for or purchase any securities in Austal or as an inducement to make an offer or invitation with respect to those securities. No agreement to subscribe for securities in Austal will be entered into on the basis of this presentation.

Our presentation contains "forward-looking" statements or projections based on current expectations. These statements are not guarantees of future performance and are subject to risks and uncertainties. Actual results may differ materially due to: the availability of US government funding due to budgetary or debt ceiling constraints; changes in customer priorities; additional costs or schedule revisions. Actual results may also effect the capitalization changes on earnings per share; the allowability of costs under government cost accounting divestitures or joint ventures; the timing and availability of future government awards; economic, business and regulatory conditions and other factors. We disclaim any duty to update forward looking statements to reflect new developments.

Accordingly, to the maximum extent permitted by applicable laws, Austal makes no representation and can give no assurance, guarantee or warrant, express or implied, as to, and takes not responsibility and assumes no liability for, the authenticity, validity, accuracy, suitability or completeness of, or any errors in or omission, from any information, statement or opinion contained in this presentation.

You should not act or refrain from acting in reliance on this presentation material. This overview of Austal does not purport to be all inclusive or to contain all information which its recipients may require in order to make an informed assessment of Austal's prospects. You should conduct your own investigation and perform your own analysis in order to satisfy yourself as to the accuracy and completeness of the information, statements and opinions contained in this presentation before making any investment decision.