


- 1. Welcome to the FY 2021 full year results call. I am Paddy Gregg the CEO at Austal and I'm joined by our CFO Greg Jason.
- 2. We will be presenting in the same format with me giving business overview and context while Greg focuses on the financial detail. As always, we plan to present for no more than 30 minutes to allow time for questions.
- 3. It's been a challenging year with Covid, but we have successfully kept our yards open and adhered to social distancing rules. We have been challenged with a strengthening Aussie dollar, and on the back of 5 years of record results I can only report this is the second best set of results we have announced, despite all the challenges.
- 4. We remain focused on opportunities for long term sustainable growth and profitability of the business and replenishing the orderbook to keep our facilities full and staff gainfully employed.

Fin	ancial Headlines FY202	1		AUSTAL
	\$ m	FY2021	Change from	PCP
	Revenue	\$ 1,572 m	(25%)	y
	EBIT	\$ 114 .6 m	(12%)	V
	NPAT	\$ 811 m	(9%)	V
	TotalD widends Deckred	8 ¢ pershare		-)
	Operating Cash Flow	\$ 1073 m	(35%)	
	NetCash 1	\$ 2319 m	(15%)	
	FY2022 Revenue guidance @ 0.75 USD / AUD	~ \$ 1,500 m	(5%)	
	1.Excludes the notionaldebtof the CCPB 9 & 10 leasing program			

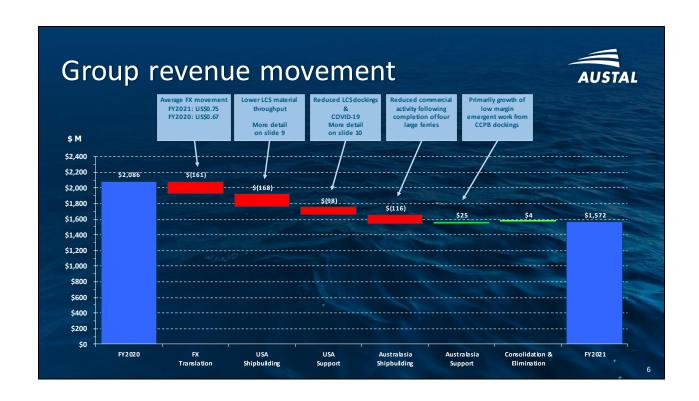
- 1. These results demonstrate a really strong operational performance, and although revenue is reduced and impacted by FX, our earnings dropped by relatively smaller amount.
- 2. The one area that continues to receive maximum focus is replenishment of the orderbook and associated revenue. I plan to talk more about the opportunities available to Austal, particularly in US, later in the presentation.
- 3. Standouts in the half were:
 - 1. Increased shipbuilding margins from both USA and Australasia
 - 2. Confidence in the balance sheet to allow us pay shareholders another 4c dividend and continue to invest in both organic and inorganic opportunities.
 - 3. Austal has maintained a very healthy net cash position of around \$232 million this enables us to deliver returns to shareholders whilst retaining the ability to self-fund investment in long-term growth opportunities.
 - 4. We are investing for future shareholder returns, including in building steel capability in the USA, a key component in order to replace LCS revenue.
 - 5. Finally and importantly, the results demonstrate how the nature of our business being heavily skewed to defence can withstand the current economic and operational challenges.

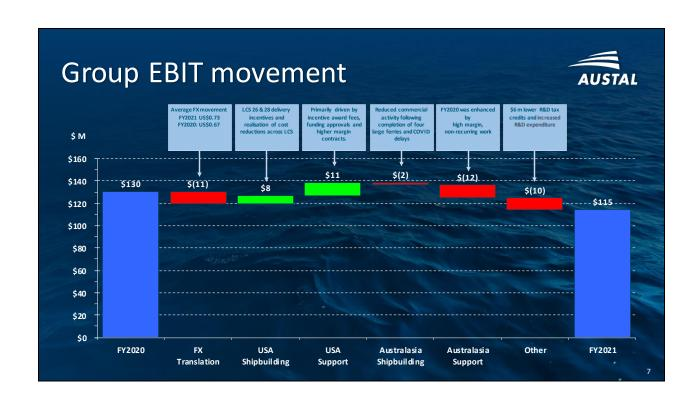


- 1. Greg will give more detail on the factors impacting our revenue in FY21, but we delivered inline with guidance.
- 2. We are also working our way though the orderbook and while replacement is a key focus for us, let's not overlook the fact that we have 29 ships under construction or scheduled. That is still a significant volume of work ahead for the company.
- 3. I'm very proud of what our teams in AUSA and Australasia have achieved, to deliver 19 ships a record for us despite the challenges of Covid is a fantastic achievement.
- 4. Many businesses are suffering but with the strong orderbook we possess, and strong balance sheet, we battle Covid from a very fortunate position and that can be seen from the results we are delivering today.
- 5. Our service and support business has had some immediate challenges, but we still see a bright future for this division and I'm pleased to say the BSE (now Austal Cairns and Austal Brisbane) acquisition and integration has gone well. We are now up to 8 service centres worldwide, with 35 vessels under sustainment contracts, up from 33, growing opportunity as we continue to deliver defence vessels in both USA and Australia.
- 6. I'm now going to hand you over to Greg to talk though the financials in more detail.



Earnings \$ m FY2021 FY2020 Change Revenue \$ 1,572 2 \$2,086.0 \$ (513.8) (25%) Lower revenue driven by FX and lower throughput (More detail: Slide 6) EB IIDA 160.3 176.1 (15.8) (9%) Lower EBIT driven by:Negative FX impact and reduced EBIT 114.6 130.4 (15.8) (12%) throughput NPAT 811 89.0 (7.9)(9%) Strength of USA and Australasia margin More detail: Slide 7 EPS (cps) 22.6 25.0 (2.4) (10%) ETR 1 4 % (24%) (28%) 1.Effective Tax Rate (Incom e Tax Expense / PBT)





Segment breakdown



FY2021

\$ m	Concept	Ships	Support	Total
	Revenue	\$ 1,013.0	\$ 163.6	\$ 1,176.6
USA	EBI	10 5 .4	26.3	131.7
	EBI Margin %	10 .4%	16.0%	11.2%
	Revenue	\$ 310.1	\$ 95.8	\$ 405.8
Australasia	EBIT	16 .0	13	17.3
	EBIT Margin %	5.2%	13%	4.3%

FY2020

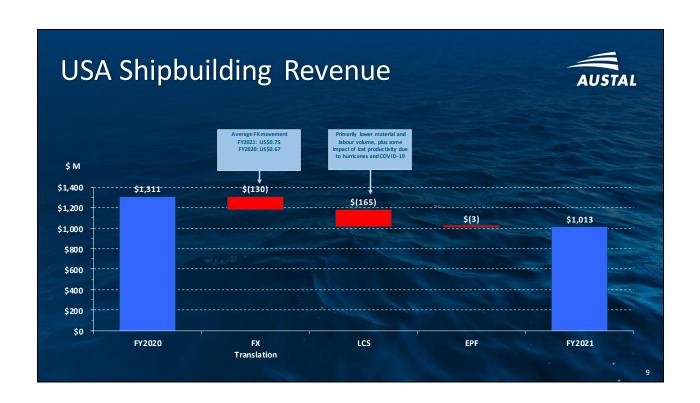
\$ m	Concept	Ships	Support	Total
1	Revenue	\$ 1,310.7	\$ 293.0	\$ 1 , 603.8
USA	EBT	106.8	16.9	123.7
	EBIT Margin %	8 1%	5.8%	7.7%
	Revenue	\$ 426.0	\$ 70 &	\$ 496.8
Australasia	EBT	17.8	13.0	30.9
	EBIT Margin %	4 2%	18 .4 %	6 2%

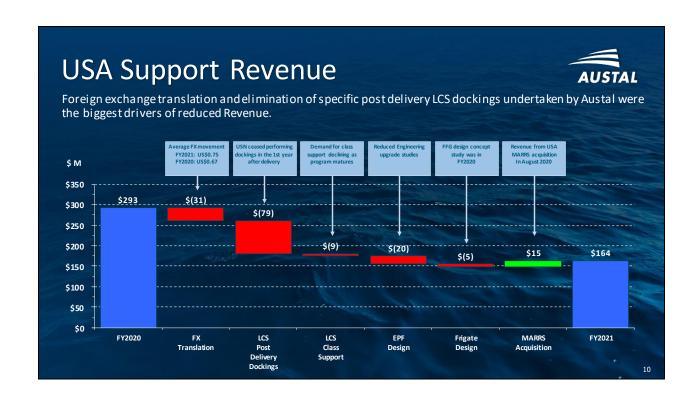
USA:

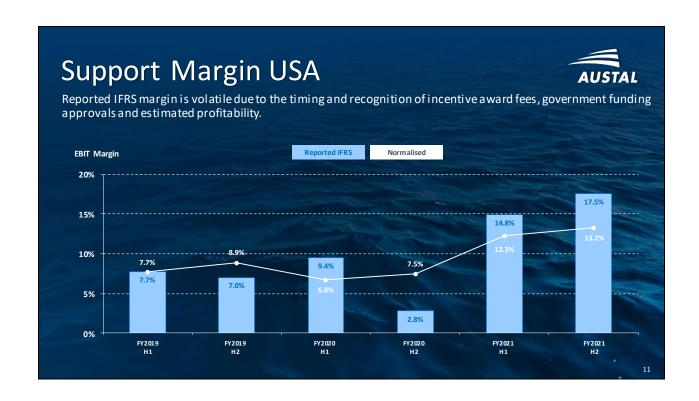
- FX impact on revenue \$(161) m
- FX impact on EBIT \$(11) m
- Shipbuilding margin reflects strong performance as milestones achieved and risks retired
- More detail regarding Support revenue contraction and high margin is explained on slides 10 & 11

Australasia:


- Revenue contraction as projected with delivery of four large ferries
- Continued trend of shipbuilding margin improvement from FY2020
- Support volume increased with low margin emergent work
- FY2020 Support margin was enhanced by high margin, non-recurring work and reversal of an onerous contract provision








Cash flow FY2020 FY2021 Change Operating: Operating Strong operating cash flow Investing \$ (8.6) \$ (15.7) Sustaining Investing: Sustaining below the normal band ■ Enhancing capital expenditure includes BSE, MARRS, Steel transition and Philippines dry dock acquisitions Financing: Immediately repaid BSE debt upon acquisition FX differences 9 cps dividends paid (pcp 6 cps) NetCash Flow Closing cash: Cash Jun 2021 Jun 2020 Change Strong closing cash position Cash@ bank Supports 4 cps final dividend Cash position supports major investment programs (US steel capability & San Diego dry dock)





- 1. Pictures of some of the major investments in this year
- 2. All drive growth opportunity for the future
- 3. Great examples of what we can do with the cash/strong balance sheet
- 4. We are opportunities for growth of the support business in San Diego, and Henderson as part of the Force Structure Plan



- 1. At the half year we presented a list of opportunities we were pursuing to fill the revenue hole LCS will leave as it progressively winds down through to FY25.
- 2. I'm pleased to report we have achieved virtually 100% of what we set out to do as you see from the green on this slide. Perhaps even a little more when we consider T-ATS
- 3. Investment in steel is on track and I remain confident about what this signifies for Austal being considered part of the US industrial base
- 4. SEC E/W is key to our desire to grow in sustainment
- 5. there are opportunities to develop our EPF ship and autonomy is exciting for not just EPF in the future.




- 1. EPF and LCS continue to perform well-efficiency in build and risk mitigation
- 2. Variants of EPF coming through
- 3. Signed EPF 15
- 4. EPF autonomous expected soon.
- 5. Steel facilities breaking ground
- 6. MARRS acquisition and integration has gone well
- 7. Next big challenge is San Diego dry dock- working hard to do this by end 2021.




- 1. Record number of deliveries and not many shipbuilders that could say they have delivered 19 ships in a year with 15 from Australasia.
- 2. GCPB great example of what Australian supply chain can achieve, possibly the only Commonwealth contract right on schedule.
- 3. Ferry contract for Vietnam
- 4. Volta launched- future/ green/ emissions becoming increasingly important
- 5. Digital shipyard progressing well and provides opportunities in shipbuilding, support and systems
- 6. Invest in Henderson for Force Structure Plan.



- 1. Lots of opportunities that we are well placed to execute
- 2. Programmes to bid for and win in shipbuilding and support
- 3. All the investments we have made complement the long term growth strategy
- 4. We are still in the forecast transition from LCS but we have delivered everything we said we would to ensure we make it through stronger and ready to grow in the future.




- 1. 2050 because the life of our vessels is 25-30 years
- 2. Our 10 year growth rate exceeds peers but still lacks scale
- 3. The makeup of our business has changed significantly but needs to keep changing to meet market demands and opportunities
- 4. 4 meta-trends drive this: regional insecurity / supplychain localisation/ decarbonisations/ autonomy and automation
- 5. Expand/ enhance/ extend.



- 1. Launched in December and lots of interest. But Covid impacting commercial orders
- 2. Could be electric or hybrid with hydrogen or LNG
- 3. Could be other applications-ferry/ workboat or crew transfer/ fishing

Enhancing Systems

With a growing range of digital products





- Vessel control & monitoring of all onboard equipment
- Intuitive 3D interface
- Critical enabler for vessel automation and autonomy
- Legacy versions on 200+ vessels
- Major upgrade to be deployed on Capes 11-16 & new Mols ferries





- Machine learning to optimise vessel performance
- Recommendations in real-time to crew on the bridge
- · Analytics on web for shore team
- In use on 8 large ferries in UK, Denmark, Norway, Spain & Japan
- Will be deployed on Capes 11-16







- Fleet wide asset management & availability planning
- Secure cloud with data replication to remote assets
- · Predictive failure analytics
- Prototype in use on Capes 9-10
- Full version to be deployed on Capes 11-16

- 1. Investing in R&D to be ready for the future
- 2. Focused on the product for more efficient operations
- 3. Looking at it from both an operation and maintenance perspective in both defence and commercial markets.



- 1. Great set of results with strong operational performance with challenges I'm confident we will overcome.
- 2. Our strong balance sheet has helped during Covid, and allows us to invest for what's looks like an exciting future
- 1. We are a more diversified business now, establishing in shipbuilding, support and systems.
- 3. The same macro factors driving growth of the US Navy are also apparent in Australia, as seen with the award of 6 Cape vessels and a clearly defined construction runway for a whole host of vessels outlined in Australia's Defence Force Structure Plan.
- 4. We also see significant opportunities in the Philippines and advanced technology autonomous vessels
- 5. Austal does need to generate new contracts in the next few years, but we are optimistic about the future because we have demonstrated we can deliver operationally, have the capability to deliver in steel and aluminum in shipbuilding and support, in commercial and defence, and there are a lot of opportunities out there for us to go and win.

Disclaimer

Paddy Gregg, Chief Executive Officer

Telephone: +61 8 9410 1111

For further information visit www.austal.com

Disclaime

This presentation and any oral presentation accompanying it has been prepared by Austal Limited ("Austal"). It should not be considered as an offer or invitation to subscribe for or purchase any securities in Austal or as an inducement to make an offer or invitation with respect to those securities. No agreement to subscribe for securities in Austal will be entered into on the basis of this presentation.

Our presentation contains "forward-locking" statements or projections based on current expectations. These statements are not guarantees of future performance and are subject to risks and uncertainties. Key risks are set out in the Company's Corporate Governance Statement and published on its website – they include – but are not limited to – impacts to US programs, the availability of US government funding due to budgetary or debt ceiling constraints; charges in customer priorities or their ability to meet contractual requirements, additional costs or schedule revisions. There are also broader risks to the enterprise such as cyber security, HSEQ incidents, product liability, unexpected impact of regulatory in vestigations and material unexpected charges to the Company's financing arrangements. Austal's expansion in Asia also naturally brings with it a number of risks that are typical when entering new jurisdictions or expanding in others. Actual results may also effect the capitalization changes on earnings per share; the allowability of costs under government cost accounting divestitures or join tiventures; the timing and availability of future impact of acquisitions; the timing and availability of covernment awards; economic, business and regulatory conditions and other factors. We disclaim any duty to update forward locking statements to reflect new developments.

Accordingly, to the maximum extent permitted by applicable laws, Austal makes no representation and can give no assurance, gu arantee or warrant, express or implied, as to, and takes no responsibility and assumes no liability for, the authenticity, validity, accuracy, suitability or completeness of, or any errors in or omission, from any information, statement or opinion contained in this presentation.

You should not act or refrain from acting in reliance on this presentation material. This overview of Austal does not purport to be all inclusive or to contain all information which its recipients may require in order to make an informed assessment of Austal's prospects. You should conduct your own investigation and perform your own analysis in order to satisfy yourself as to the accuracy and completeness of the information, statements and opinions contained in this presentation before making any investment decision.

23

